

TARRANT CITY

SCHOOL SYSTEM SNAPSHOT: 2024 EDITION* 1318 Alabama Street | Tarrant, AL 35217 | (205) 849-3700

Superintendent **Board Members** Dr. Sherlene McDonald

Jesus Mendez, Sheaka Collins, Chrystal Abernathy, Allen Bailey, Laura Horton



\$1,023,656

Cost of One Month's Operation/General Fund



Number of Months Reserve Balance

By the Numbers

ŏ
:: ::

Schools 1 3



Students/ADM²



Free & Reduced Lunch 51% Community Eligibility Program ____ 54%



Number of Route Buses³ Buses 10 yrs. old or less 100%

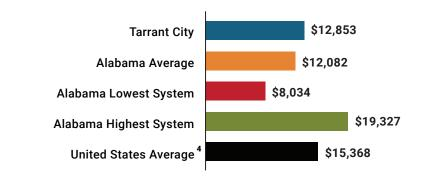




II-Time Employees	169
Teachers	90
Principals/ Assistant Principals	8
Counselors	3
Librarians	3
Other Certified Employees	7
Support Personnel	58

- 1 Schools with enrollment, including Alternative and Career Technical Education
- 2 Average Daily Membership (includes virtual students)
- 3 Data collected in 2022 and used for FY24 funding
- 4 2022-2023 NEA Rankings of the States

Total Per-Pupil Expenditures



Per-Pupil Revenue Sources

Tarrant City Revenue Sources



**Total Revenue Among 138 School Systems



79 STATE **RANK**

78 LOCAL **RANK**

16 **FEDERAL RANK**

LEAs with a substantial increase in reported ADM may show lower rankings since additional revenues reflecting those increases in ADM are not received until the following fiscal year.

* THIS REPORT INCLUDES FISCAL YEAR 2022 DATA

School System Revenue

How was your school system funded?¹



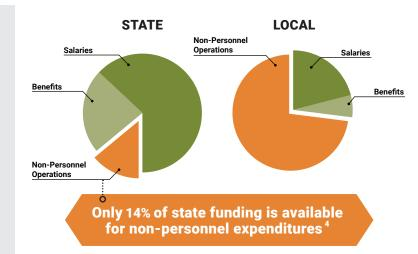
School System Spending

How did your school system spend state & local dollars?¹

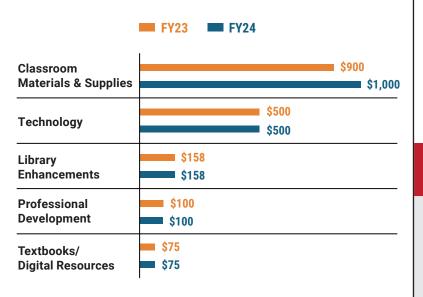
	STATE SPENDING ^{2,3}	LOCAL SPENDING ²
Salaries	\$6,347,822	\$422,691
Benefits	\$2,369,774	\$114,395
Non-Personnel Operations	\$1,391,656	\$1,507,547
TOTAL	\$10,109,252	\$2,044,633

¹ Revenues and expenditures may contain nominal variances due to rounding

- 2 Does not include debt service or capital outlay
- 3 Includes 10-mill match
- 4 Such as utilities, operations & maintenance, etc.



Instructional Support



Educational Advancement & Technology Fund 5



5 These one-time supplemental funds may be used for repairs and deferred maintenance, capital outlay, classroom instructional supplies, insurance for facilities, transportation, technology and school safety. For FY23, there was no EAT allocation for school systems.

System Debt

TOTAL DEBT 6 DEBT PER STUDENT

\$6,584,619 \$5,238

6 The debt totals in system audit reports may differ due to audit adjustments.



Sally Smith, J.D.

<u>Executive Director</u>

Tracey A. MeyerGovernmental Relations Coordinator

43 South Jackson Street Montgomery, Alabama 36104

1-800-562-0601 | AlabamaSchoolBoards.org

