

### **OXFORD CITY**

#### SCHOOL SYSTEM SNAPSHOT: 2024 EDITION\* P.O. Box 7670 | Oxford, AL 36203 | (256) 241-3141

Superintendent Board Members Dr. Shannon Stanley

Dr. Tony Bolton, Cristy Humphries, Alex Davenport, Don Hopper, Marvin Jones, Karen Phillips

## \$3,920,791

Cost of One Month's Operation/General Fund



Number of Months Reserve Balance

#### By the Numbers

	Schools <sup>1</sup>	7
¥1	Students/ADM <sup>2</sup>	4,005
X	Free & Reduced Lunch	
	Community Eligibility Program	
	Number of Route Buses <sup>3</sup>	. 49
	Buses 10 yrs. old or less	
	Students Bused	2,284
Å	Full-Time Employees	
- 00	Teachers	323
	Principals/ Assistant Principals	18
	Counselors	10
	Librarians	
	Other Certified Employees	15
	Support Personnel	

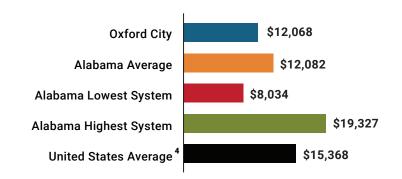
<sup>1</sup> Schools with enrollment, including Alternative and Career Technical Education

2 Average Daily Membership (includes virtual students)

<sup>3</sup> Data collected in 2022 and used for FY24 funding

4 2022-2023 NEA Rankings of the States

# Total Per-Pupil Expenditures (PPE)



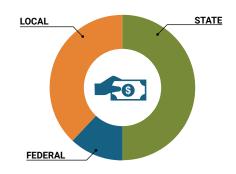
#### **Per-Pupil Revenue Sources**

#### **Oxford City Revenue Sources** State \$7,375 Alabama Average \$7,724 Local \$5,263 Alabama Average \$4,012 Federal \$1,695 Alabama Average \$2,634 \*\* Total \$14,332 Alabama Average \$14,370 \*\*Total Revenue Among 138 School Systems 19 115 121 STATE LOCAL **FEDERAL** RANK RANK RANK **OVERALL SYSTEM RANK**

LEAs with a substantial increase in reported ADM may show lower rankings since additional revenues reflecting those increases in ADM are not received until the following fiscal year.

### School System Revenue

#### How was your school system funded?<sup>1</sup>



\$29,535,943	STATE	50%		VALUE OF 1-MILL For Your School System
\$6,786,807	FEDERAL	12%		
\$22,380,880	LOCAL	<b>38</b> %		4007.005
\$3,072,350	Local 10-Mill Match			\$307,235
\$19,308,530	AVAILABLE LOCAL REVENUE			

### **School System Spending**

#### How did your school system spend state & local dollars?<sup>1</sup>

	STATE SPENDING <sup>2,3</sup>	LOCAL SPENDING <sup>2</sup>	
Salaries	\$19,594,694	\$6,124,949	
Benefits	\$7,669,648	\$1,826,737	
Non-Personnel Operations	\$2,895,794	\$4,585,456	
TOTAL	\$30,160,135	\$12,537,142	

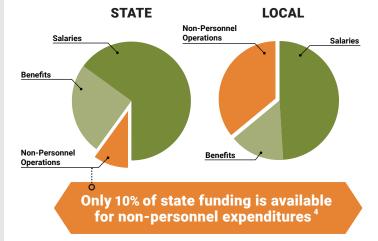
1 Revenues and expenditures may contain nominal variances due to rounding

FY23

2 Does not include debt service or capital outlay

3 Includes 10-mill match

4 Such as utilities, operations & maintenance, etc.



# Educational Advancement & Technology Fund<sup>5</sup>



<sup>5</sup> These one-time supplemental funds may be used for repairs and deferred maintenance, capital outlay, classroom instructional supplies, insurance for facilities, transportation, technology and school safety. For FY23, there was no EAT allocation for school systems.

# System Debt

TOTAL DEBT<sup>6</sup> \$54,701,812

DEBT PER STUDENT \$13,658

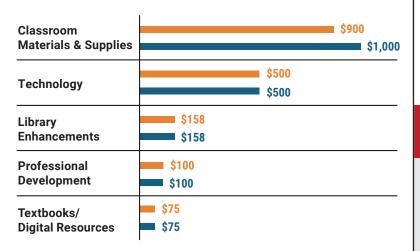
<sup>6</sup> The debt totals in system audit reports may differ due to audit adjustments.

43 South Jackson Street Montgomery, Alabama 36104

1-800-562-0601 | AlabamaSchoolBoards.org

У @AlaSchoolBoards 🛛 f Facebook.com/AlabamaSchoolBoards

Instructional Support



FY24



Sally Smith, J.D. Executive Director

Tracey A. Meyer Governmental Relations Coordinator