

## **HOOVER CITY**

#### SCHOOL SYSTEM SNAPSHOT: 2024 EDITION\* 2810 Metropolitan Way | Hoover, AL 35243 | (205) 439-1000

Superintendent **Board Members**  Dr. Kevin Maddox

Kermit Kendrick, Alan Paquette, Rex Blair, Craig Kelley, Amy Tosney



**(3)** \$15,020,145

Cost of One Month's Operation/General Fund



7.42

**Number of Months** Reserve Balance

#### By the Numbers

À	Schools 1	17
¥ī	Students/ADM <sup>2</sup>	13,299
14	Free & Reduced Lunch	24%
A	Community Eligibility Program	15%
	Number of Route Buses 3	123
	Buses 10 yrs. old or less	85%
	Students Bused	5,316
Å	Full-Time Employees	1,892
••	Teachers	1,033
	Principals/	
	Assistant Principals	46
	Counselors	35
	Librarians	21

1 Schools with enrollment, including Alternative and Career Technical Education

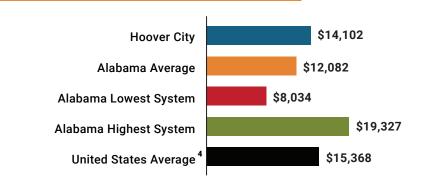
Other Certified Employees 64

2 Average Daily Membership (includes virtual students)

Support Personnel

- 3 Data collected in 2022 and used for FY24 funding
- 4 2022-2023 NEA Rankings of the States

## **Total Per-Pupil Expenditures**



#### **Per-Pupil Revenue Sources**

#### **Hoover City Revenue Sources**



\*\*Total Revenue Among 138 School Systems



132 STATE **RANK** 

LOCAL **RANK** 

129 **FEDERAL RANK** 

LEAs with a substantial increase in reported ADM may show lower rankings since additional revenues reflecting those increases in ADM are not received until the following fiscal year.

\* THIS REPORT INCLUDES FISCAL YEAR 2022 DATA

#### **School System Revenue**

#### How was your school system funded?<sup>1</sup>

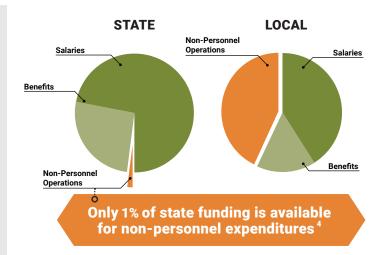


#### **School System Spending**

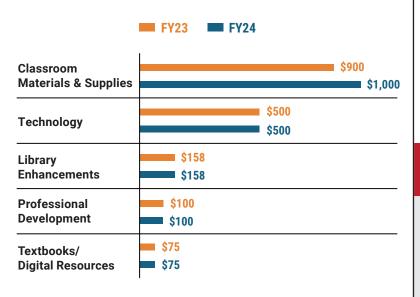
How did your school system spend state & local dollars?<sup>1</sup>

	STATE SPENDING <sup>2,3</sup>	LOCAL SPENDING <sup>2</sup>
Salaries	\$69,967,918	\$30,852,757
Benefits	\$24,735,926	\$12,169,384
Non-Personnel Operations	\$929,812	\$31,413,450
TOTAL	\$95,633,656	\$74,435,592

<sup>1</sup> Revenues and expenditures may contain nominal variances due to rounding



### **Instructional Support**



# Educational Advancement & Technology Fund 5



5 These one-time supplemental funds may be used for repairs and deferred maintenance, capital outlay, classroom instructional supplies, insurance for facilities, transportation, technology and school safety. For FY23, there was no EAT allocation for school systems.

#### **System Debt**

TOTAL DEBT 6 DEBT PER STUDENT

\$145,275,000 \$10,924



**Sally Smith, J.D.** *Executive Director* 

**Tracey A. Meyer**Governmental Relations Coordinator

43 South Jackson Street Montgomery, Alabama 36104

1-800-562-0601 | AlabamaSchoolBoards.org



<sup>2</sup> Does not include debt service or capital outlay

<sup>3</sup> Includes 10-mill match

<sup>4</sup> Such as utilities, operations & maintenance, etc.

<sup>6</sup> The debt totals in system audit reports may differ due to audit adjustments.