

HALEYVILLE CITY

SCHOOL SYSTEM SNAPSHOT: 2024 EDITION* 2011 20th Street | Haleyville, AL 35565 | (205) 486-9231

Superintendent Board Members Dr. Holly Sutherland

Christopher Haughton, Beth McAlpine, Donna Jones, Chad Tidwell, Brian Vickery

(5) \$1,303,968

Cost of One Month's Operation/General Fund



Number of Months Reserve Balance

By the Numbers

	Schools ¹	4
¥ī	Students/ADM ²	1,573
X	Free & Reduced Lunch Community Eligibility Program	
	Number of Route Buses ³ Buses 10 yrs. old or less Students Bused	
Å	Full-Time Employees Teachers Principals/ Assistant Principals Counselors	118 7
	Librarians Other Certified Employees Support Personnel	

1 Schools with enrollment, including Alternative and Career Technical Education

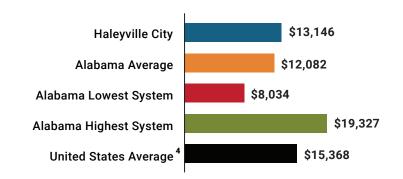
2 Average Daily Membership (includes virtual students)

³ Data collected in 2022 and used for FY24 funding

4 2022-2023 NEA Rankings of the States

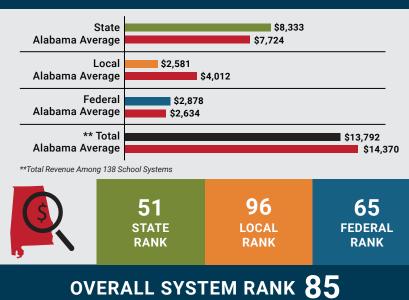
* THIS REPORT INCLUDES FISCAL YEAR 2022 DATA

Total Per-Pupil Expenditures (PPE)



Per-Pupil Revenue Sources

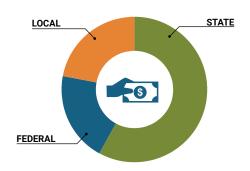
Haleyville City Revenue Sources



LEAs with a substantial increase in reported ADM may show lower rankings since additional revenues reflecting those increases in ADM are not received until the following fiscal year.

School System Revenue

How was your school system funded?¹





School System Spending

How did your school system spend state & local dollars?¹

STATE

Salaries

Benefits

Non-Personnel Operations LOCAL

Salaries

Benefits

Non-Personnel

Operations

	STATE SPENDING ^{2,3}	LOCAL SPENDING ²
Salaries	\$8,251,755	\$1,146,366
Benefits	\$3,051,591	\$281,586
Non-Personnel Operations	\$973,041	\$2,647,613
TOTAL	\$12,276,387	\$4,075,565

1 Revenues and expenditures may contain nominal variances due to rounding

2 Does not include debt service or capital outlay

3 Includes 10-mill match

4 Such as utilities, operations & maintenance, etc.

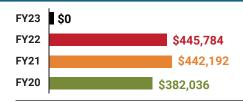


Instructional Support



Classroom Materials & Supplies			\$900 \$1,000
Technology		\$500 \$500	
Library Enhancements	\$158 \$158		
Professional Development	\$100 \$100		
Textbooks/ Digital Resources	\$75 \$75		

Educational Advancement & Technology Fund⁵



⁵ These one-time supplemental funds may be used for repairs and deferred maintenance, capital outlay, classroom instructional supplies, insurance for facilities, transportation, technology and school safety. For FY23, there was no EAT allocation for school systems.

System Debt

TOTAL DEBT⁶ \$8,127,396 DEBT PER STUDENT \$5,167

6 The debt totals in system audit reports may differ due to audit adjustments.

43 South Jackson Street Montgomery, Alabama 36104

1-800-562-0601 | AlabamaSchoolBoards.org

🎔 @AlaSchoolBoards 🛛 f Facebook.com/AlabamaSchoolBoards



Sally Smith, J.D. Executive Director

Tracey A. Meyer Governmental Relations Coordinator