

BIRMINGHAM CITY

SCHOOL SYSTEM SNAPSHOT: 2024 EDITION* 2015 Park Place N. | Birmingham, AL 35203 | (205) 231-4220

Superintendent

Dr. Mark Sullivan

Board Members

Neonta Williams, Derrick Billups, Mary Boehm, Shermon Collins, Jr., Jason Meadows, Sonja Smith, James Sullivan, Leticia Watkins, Walter Wilson



\$20,489,351

Cost of One Month's Operation/General Fund



Number of Months

Reserve Balance

By the Numbers

	Schools 1	. 42
V ₁	Students/ADM ²	20,002
141	Free & Reduced Lunch	63%
K	Community Eligibility Program	70%
	Number of Route Buses ³ Buses 10 yrs. old or less	100%
	Students Bused	4,242
	Full-Time Employees Teachers	•
	Principals/ Assistant Principals	
	Counselors	. 58

1 Schools with enrollment, including Alternative and Career Technical Education

Support Personnel

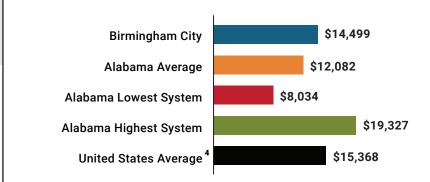
Librarians 45

Other Certified Employees 109

924

- 2 Average Daily Membership (includes virtual students)
- 3 Data collected in 2022 and used for FY24 funding
- 4 2022-2023 NEA Rankings of the States

Total Per-Pupil Expenditures



Per-Pupil Revenue Sources

Birmingham City Revenue Sources



**Total Revenue Among 138 School Systems



83 STATE **RANK**

LOCAL **RANK**

19 **FEDERAL RANK**

OVERALL SYSTEM RANK LEAs with a substantial increase in reported ADM may show lower rankings since additional revenues reflecting those increases in ADM are not received until the following fiscal year.

* THIS REPORT INCLUDES FISCAL YEAR 2022 DATA

School System Revenue

How was your school system funded?¹

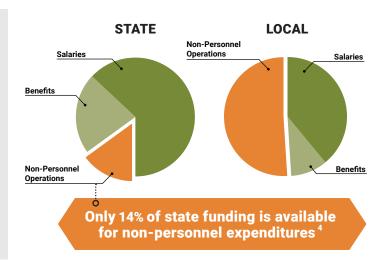


School System Spending

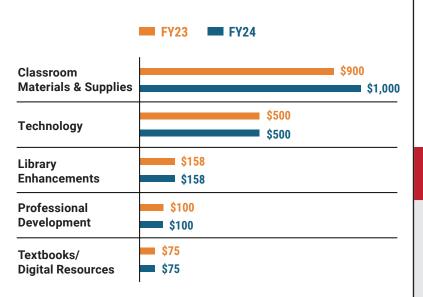
How did your school system spend state & local dollars?¹

	STATE SPENDING ^{2,3}	LOCAL SPENDING ²
Salaries	\$106,305,501	\$24,046,843
Benefits	\$37,694,449	\$6,447,923
Non-Personnel Operations	\$23,751,859	\$31,125,138
TOTAL	\$167,751,809	\$61,619,904

¹ Revenues and expenditures may contain nominal variances due to rounding



Instructional Support



Educational Advancement & Technology Fund 5



5 These one-time supplemental funds may be used for repairs and deferred maintenance, capital outlay, classroom instructional supplies, insurance for facilities, transportation, technology and school safety. For FY23, there was no EAT allocation for school systems.

System Debt

TOTAL DEBT 6 DEBT PER STUDENT

\$3,725,261 \$186



Sally Smith, J.D. *Executive Director*

Tracey A. MeyerGovernmental Relations Coordinator

43 South Jackson Street Montgomery, Alabama 36104

1-800-562-0601 | AlabamaSchoolBoards.org



² Does not include debt service or capital outlay

³ Includes 10-mill match

⁴ Such as utilities, operations & maintenance, etc.

⁶ The debt totals in system audit reports may differ due to audit adjustments.