

TALLASSEE CITY

SCHOOL SYSTEM SNAPSHOT: 2022 EDITION* 308 King Street | Tallassee, AL 36078 | (334) 283-6864

Superintendent **Board Members** **Dr. Brock Nolin**

Ruthanne McCaig, Melanie Goodman, Heather Miller, Dr. Steven Burak, Kami Scarborough, Don Bryant, Sonja Moore

§ \$1,459,368

Cost of One Month's **Operation/General Fund**



Number of Months **Reserve Balance**

By the Numbers

é	Schools ¹	3
¥.	Students/ADM ²	1,612
×	Free & Reduced Lunch Community Eligibility Program	
	Number of Route Buses ³ Buses 10 yrs. old or less Students Bused	100%
^	Full-Time Employees Teachers Principals/ Assistant Principals Counselors Librarians Other Certified Employees Support Personnel	107 6 4 3 6
	Support Personnel	OZ

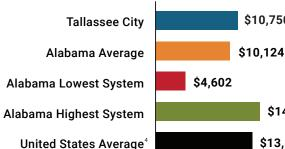
¹ Schools with enrollment, including Alternative and Career Technical Education

² Average Daily Membership (includes virtual students)

³ Data collected in FY20 and used for FY21 funding

⁴ 2020-2021 NEA Rankings of the States

Total Per-Pupil Expenditures (PPE)

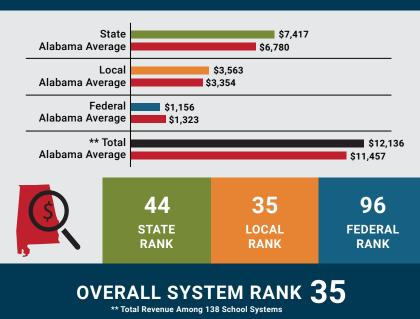




\$10,750

Per-Pupil Revenue Sources

Tallassee City Revenue Sources



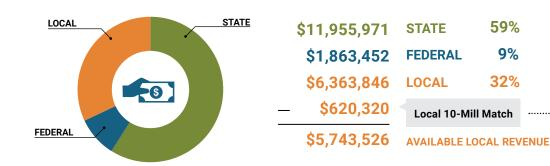
School System Revenue

How was your school system funded?¹

59%

9%

32%



School System Spending

How did your school system spend state & local dollars?¹

VALUE OF 1-MILL

For Your School System

\$62,032

