

# **FORT PAYNE CITY**

# SCHOOL SYSTEM SNAPSHOT: 2022 EDITION\* P.O. Box 681029 | Fort Payne, AL 35968 | (256) 845-0915 x1

**Superintendent** 

**Brian Jett** 

**Board Members** 

Randy Bynum, James B. Durham, Neal Baine, Carolyn Martin, Sharon Jones



\$2,148,734

Cost of One Month's Operation/General Fund



**Number of Months** Reserve Balance

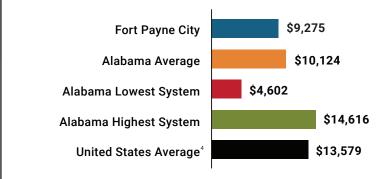
# By the Numbers

Schools <sup>1</sup>	4
Students/ADM 2	3,254
Free & Reduced Lunch	63%
Community Eligibility Program	40%
Number of Route Buses <sup>3</sup>	23
Buses 10 yrs. old or less	96%
Students Bused	1,746
Full-Time Employees	
	208
Principals/ Assistant Principals	9
Counselors	7
Librarians	4
LIDI GITGITO	•
	Students/ADM <sup>2</sup> Free & Reduced Lunch Community Eligibility Program  Number of Route Buses <sup>3</sup> Buses 10 yrs. old or less Students Bused  Full-Time Employees  Teachers  Principals/ Assistant Principals Counselors

Other Certified Employees \_\_\_\_\_11

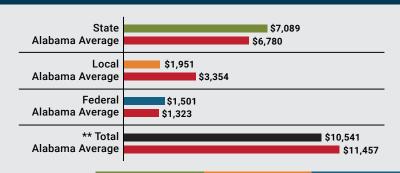
Support Personnel....

# **Total Per-Pupil Expenditures**



# **Per-Pupil Revenue Sources**

#### Fort Payne City Revenue Sources





74 STATE **RANK** 

109 LOCAL **RANK** 

56 **FEDERAL RANK** 

OVERALL SYSTEM RANK 107

<sup>&</sup>lt;sup>1</sup> Schools with enrollment, including Alternative and Career Technical Education

<sup>&</sup>lt;sup>2</sup> Average Daily Membership (includes virtual students)

<sup>3</sup> Data collected in FY20 and used for FY21 funding

<sup>&</sup>lt;sup>4</sup> 2020-2021 NEA Rankings of the States

### **School System Revenue**

#### How was your school system funded?1

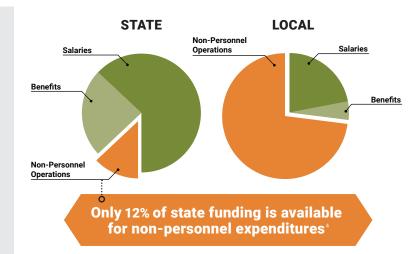


# **School System Spending**

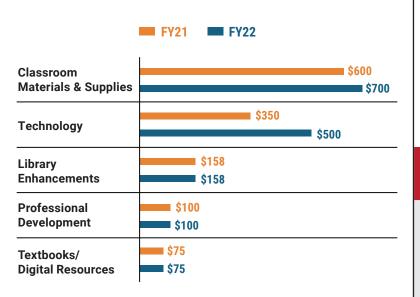
How did your school system spend state & local dollars?<sup>1</sup>

	STATE SPENDING <sup>2,3</sup>	LOCAL SPENDING <sup>2</sup>
Salaries	\$14,677,015	\$563,950
Benefits	\$5,638,221	\$138,634
Non-Personnel Operations	\$2,805,396	\$1,941,069
TOTAL	\$23,120,631	\$2,643,653

<sup>1</sup> Revenues and expenditures may contain nominal variances due to rounding



# **Instructional Support**



# Educational Advancement & Technology Fund



<sup>5</sup> These one-time supplemental funds may be used for repairs and deferred maintenance, classroom instructional supplies, insurance for facilities, transportation, technology and school safety measures.

# **System Debt**

TOTAL DEBT DEBT PER STUDENT \$198,255 \$61

<sup>6</sup> The debt totals in system audit reports may differ due to audit adjustments.



**Sally Smith, J.D.** *Executive Director* 

**Tracey A. Meyer**Governmental Relations Coordinator

43 South Jackson Street Montgomery, Alabama 36104

1-800-562-0601 | AlabamaSchoolBoards.org



<sup>&</sup>lt;sup>2</sup> Does not include debt service or capital outlay

Includes 10-mill matchSuch as utilities, operations & maintenance, etc.