

# **CULLMAN CITY**

#### SCHOOL SYSTEM SNAPSHOT: 2022 EDITION\* 301 1st Street N.E. | Cullman, AL 35055 | (256) 734-2233

Superintendent Board Members Kyle Kallhoff

Jason Neal, Joey Orr, Chris Branham, Amy Carter, Cheryl Harrison

# **(3)** \$2,495,547

Cost of One Month's Operation/General Fund



Number of Months Reserve Balance

### By the Numbers

ė	Schools <sup>1</sup>	6
¥1	Students/ADM <sup>2</sup>	3,155
4	Free & Reduced Lunch	30%
A	Community Eligibility Program	. 17%
	Number of Route Buses <sup>3</sup>	2
•••	Buses 10 yrs. old or less	100%
	Students Bused	96
<b>Å</b>	Full-Time Employees	358
-00	Teachers	. 198
	Principals/ Assistant Principals	. 11
	Counselors	. 8
	Librarians	. 5
	Other Certified Employees	. 9
	Support Personnel	. 127

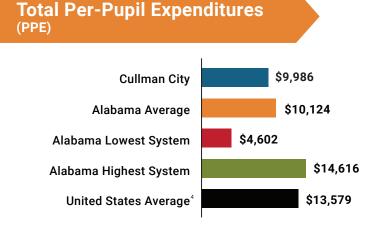
<sup>1</sup> Schools with enrollment, including Alternative and Career Technical Education

<sup>2</sup> Average Daily Membership (includes virtual students)

<sup>3</sup> Data collected in FY20 and used for FY21 funding

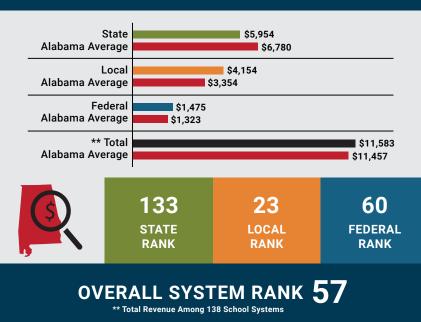
<sup>4</sup> 2020-2021 NEA Rankings of the States

#### \* THIS REPORT INCLUDES FISCAL YEAR 2020 DATA



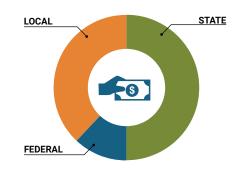
### **Per-Pupil Revenue Sources**

#### Cullman City Revenue Sources



## School System Revenue

### How was your school system funded?<sup>1</sup>





## **School System Spending**

#### How did your school system spend state & local dollars?<sup>1</sup>

**STATE** 

Salaries

Benefits

Non-Personnel Operations LOCAL

Salaries

Benefits

Non-Personnel

Only 6% of state funding is available

Operations

	STATE SPENDING <sup>2,3</sup>	LOCAL SPENDING <sup>2</sup>	
Salaries	\$14,080,849	\$2,805,829	
Benefits	\$5,170,525	\$841,256	
Non-Personnel Operations	\$1,291,311	\$3,574,444	
TOTAL	\$20,542,685	\$7,221,530	

Revenues and expenditures may contain nominal variances due to rounding

<sup>2</sup> Does not include debt service or capital outlay
 <sup>3</sup> Includes 10-mill match

<sup>4</sup> Such as utilities, operations & maintenance, etc.



# **Instructional Support**



Classroom	\$600		
Materials & Supplies	\$700		
Technology	\$350 \$500		
Library	\$158		
Enhancements	\$158		
Professional	\$100		
Development	\$100		
Textbooks/	\$75		
Digital Resources	\$75		

# Educational Advancement & Technology Fund<sup>5</sup>

FY21	\$882,412
FY20	\$759,020
FY19	\$840,693

<sup>5</sup> These one-time supplemental funds may be used for repairs and deferred maintenance, classroom instructional supplies, insurance for facilities, transportation, technology and school safety measures.

## System Debt

 TOTAL DEBT<sup>6</sup>
 DEBT PER STUDENT

 \$36,318,999
 \$11,512

<sup>6</sup> The debt totals in system audit reports may differ due to audit adjustments.

ALABAMA ASSOCIATION OF SCHOOL BOARDS

Sally Smith, J.D. Executive Director

Tracey A. Meyer Governmental Relations Coordinator 43 South Jackson Street Montgomery, Alabama 36104

1-800-562-0601 | AlabamaSchoolBoards.org

У @AlaSchoolBoards 🛛 f Facebook.com/AlabamaSchoolBoards