

## **ATHENS CITY**

SCHOOL SYSTEM SNAPSHOT: 2022 EDITION\* 455 U.S. Hwy 31 N. | Athens, AL 35611 | (256) 233-6600

**Superintendent** 

**Beth Patton** 

**Board Members** 

Jennifer Manville, Beverly Malone, James E. Lucas, Scott Henry, Shannon Hutton



**(5)** \$4,175,973

Cost of One Month's Operation/General Fund



**Number of Months** Reserve Balance

## By the Numbers

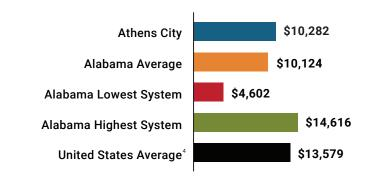
À	Schools <sup>1</sup>	8
¥ī	Students/ADM <sup>2</sup>	4,481
141	Free & Reduced Lunch	44%
K	Community Eligibility Program	27%
	Number of Route Buses <sup>3</sup>	. 24
	Buses 10 yrs. old or less	. 88%
	Students Bused	. 1,387
Å	Full-Time Employees	453
- 11	Teachers	251
	Principals/	
	Assistant Principals	. 18

Support Personnel

Counselors 12

Librarians 7 Other Certified Employees \_\_\_\_\_\_16

## **Total Per-Pupil Expenditures**



## **Per-Pupil Revenue Sources**

#### **Athens City Revenue Sources**





118 STATE **RANK** 

LOCAL **RANK** 

118 **FEDERAL RANK** 

OVERALL SYSTEM RANK 48

<sup>&</sup>lt;sup>1</sup> Schools with enrollment, including Alternative and Career Technical Education

<sup>&</sup>lt;sup>2</sup> Average Daily Membership (includes virtual students)

<sup>3</sup> Data collected in FY20 and used for FY21 funding

<sup>&</sup>lt;sup>4</sup> 2020-2021 NEA Rankings of the States

#### **School System Revenue**

#### How was your school system funded?1

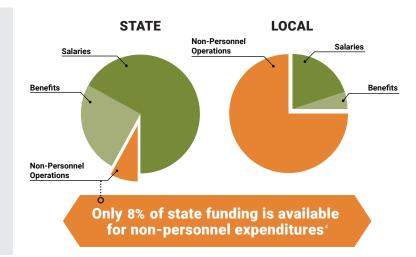


### **School System Spending**

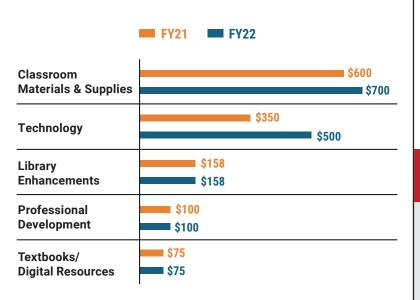
How did your school system spend state & local dollars?<sup>1</sup>

	STATE SPENDING <sup>2,3</sup>	LOCAL SPENDING <sup>2</sup>
Salaries	\$19,847,899	\$2,665,451
Benefits	\$7,431,258	\$700,490
Non-Personnel Operations	\$2,322,062	\$9,747,352
TOTAL	\$29,601,219	\$13,113,293

<sup>1</sup> Revenues and expenditures may contain nominal variances due to rounding



## **Instructional Support**



# Educational Advancement & Technology Fund



<sup>5</sup> These one-time supplemental funds may be used for repairs and deferred maintenance, classroom instructional supplies, insurance for facilities, transportation, technology and school safety measures.

#### **System Debt**

TOTAL DEBT ' DEBT PER STUDENT \$2,577,360 \$575

<sup>6</sup> The debt totals in system audit reports may differ due to audit adjustments.



**Sally Smith, J.D.** *Executive Director* 

**Tracey A. Meyer**Governmental Relations Coordinator

43 South Jackson Street Montgomery, Alabama 36104

1-800-562-0601 | AlabamaSchoolBoards.org

<sup>&</sup>lt;sup>2</sup> Does not include debt service or capital outlay

Includes 10-mill matchSuch as utilities, operations & maintenance, etc.